# **Features**

- **Power Sharing**
- High Isolation 3kVDC & 4kVDC for 1 minute
- Efficiency up to 87%

# **Unregulated Converters**

**Description** 

- Wide Operating Temperature Range from -40°C to +85°C
- **UL60950 Certified**
- IEC/EN60950 Certified

The RKZ-xx2005D series features DC/DC converters which are especially designed for SiC mosfet

drivers. The modules are available with input voltages of 5, 12, 15, or 24VDC with two asymmetric outputs of +20VDC and -5VDC. A special feature of this converter is output power

sharing: the RKZ-xx2005D can be used with equal power (asymmetrical current) or equal current (asymmetrical power) loads. The modules offer 3kVDC or 4kVDC isolation. The operating temperature range of -40C to +100°C (with derating) meets harsh environmental requirements.



## RKZ-xx2005D

2 Watt SIP7 for **SIC Application** 

#### **Selection Guide** Part Input Output Output Efficiency typ. max. Capacitive Voltage Load (1) Number Voltage Current typ. [VDC] [VDC] [mA] [%] [µF] 50/-200 86 RKZ-052005D 20/-5 100/1500 +/-80 85 50/-200 RKZ-122005D 12 20/-5 86 100/1500 +/-80 50/-200 RKZ-152005D 15 20/-5 86 100/1500 +/-80 50/-200 20/-5 RKZ-242005D 24 87 100/1500 +/-80



Note1: Max. capacitive load is tested at nominal input voltage and full load.

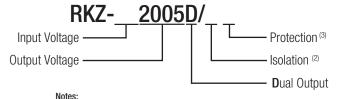


series



UL60950-1 Certified CSA C22.2 No. 60950-1-07 IEC/EN60950-1 Certified EN55022

### **Model Numbering**



Note2: without suffix, standard 3kVDC isolation add suffix "/H" for higher 4kVDC isolation Note3: without suffix, without Short Circuit Proetction add suffix "/P" for continuous short circuit protection

Examples:

RKZ-052005D 5Vin, 20/-5Vout, without SCP function + standard 3kVDC isolation RKZ-12005D/HP 12Vin, 20/-5Vout, with continuous SCP function + high 4kVDC isolation

### Specifications (measured @ ta= 25°C, nominal Input and full load after warm-up time unless otherwise noted)

BASIC CHARACTERISTICS				
Parameter	Condition	Min.	Тур.	Max.
Input Voltage Range		-10%		+10%
Operating Frequency		20kHz		
Minimum Load			0%	
Output Ripple and Noise (4)			70mVp-p	150mVp-p

Notes:

Note4: Ripple and Noise is measured with a 20MHz badnwidth and a 0.1µF ceramic capacitor.

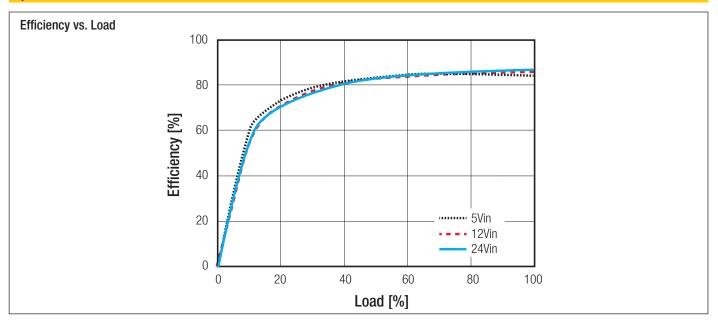
continued on next page

RFV.: 1/2016 ECO-1 www.recom-power.com



# **Series**

Specifications (measured @ ta= 25°C, nominal Input and full load after warm-up time unless otherwise noted)



REGULATIONS				
Parameter	Conditi	ion		Values
Output Voltage Accuracy				±5% max.
Line Voltage Regulation	low line to high line, fu	II load and 1%Vin		±1.2% typ.
Load Voltage Regulation	10% to 100	10% to 100% load		±5% typ. / ±10% max.
Tolerance Envelope  +10%  +5%  Typical Load Lin	+5%	Output Voltage  +10%   monv  Holiage	20Vout	+5% -0.5% -5%
10 50	100	10	50	100
Load	[%]		Load [%]	

PROTECTIONS			
Parameter	Condition	Value	
Short Circuit Protection (SCP)	only with "/P" suffix	continuous, automatic recovery	
Isolation Voltage	I/P to O/P without suffix with suffix "/H"	3kVDC / 1 second 4kVDC / 1 second	
Isolation Capacitance		135pF max.	
Isolation Resistance		10GΩ min.	

ECO-2 REV.: 1/2016 www.recom-power.com



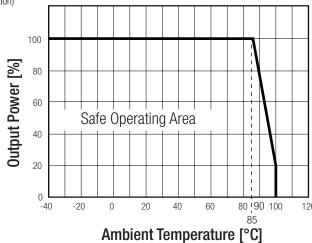
# **Series**

### Specifications (measured @ ta= 25°C, nominal Input and full load after warm-up time unless otherwise noted)

Condition		Value
free air convection, with der	ating	-40°C to +100°C
non-condensing		5% - 95% RH max.
		MIL-STD-202G
according to MIL-HDBK-217F	+25°C +85°C	1800 x 10 <sup>3</sup> hours 560 x 10 <sup>3</sup> hours
	free air convection, with der non-condensing	free air convection, with derating non-condensing +25°C

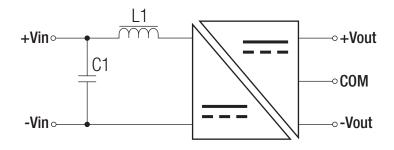
### **Derating Graph**

(@ nominal Vin at chamber and free air convection)



SAFETY AND CERTIFICATIONS		
Certificate Type	Report / File Number	Standard
UL General Safety	F0F000F A 4	UL60950-1, 2nd Edition, 2007
CAN/CSA General Safety	E358085-A4	CSA C22.2 No. 60950-1-03, 2nd Edition, 2007
IEC/EN General Safety	LVD1602031	IEC/EN60950-1, 2nd Edition, 2013
EMI Compliance	Condition	Standard / Criterion
EMI	with external components (see filter suggestions)	EN55022, Class B

### **EMC Filtering - Suggestions for Class B**



Input Voltage	C1	L1
5VDC	10μF	4.7μΗ
12VDC	4.7μF	22µH
15VDC	4.7µF	22µH
24VDC	2.2µF	47μΗ

REV.: 1/2016 ECO-3 www.recom-power.com



### **Series**

1 2

7

5

Dual +Vin -Vin

-Vout Com +Vout

±0.5mm

±0.35mm

±0.05mm

**Pin Connections** 

Pin#

Tolerance: xx.x=

xx.xx= Pin dimension:

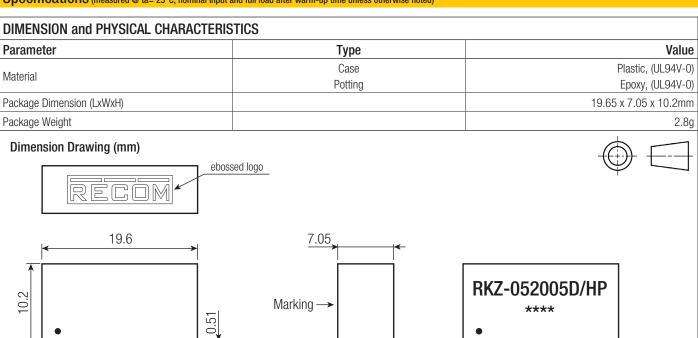
5

Specifications (measured @ ta= 25°C, nominal Input and full load after warm-up time unless otherwise noted)

0.51

**Bottom View** 

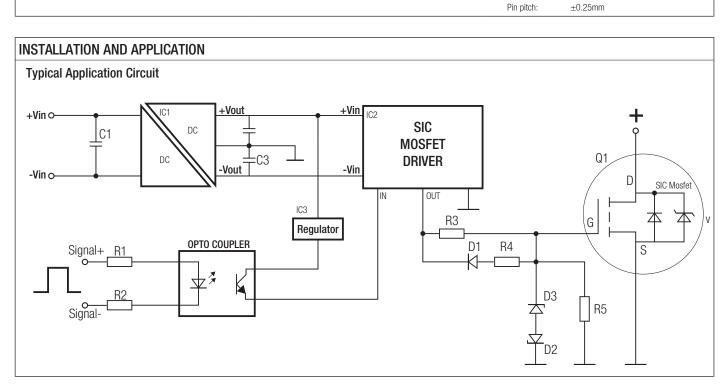
15.24



**Recommended Footprint Details** 

 $1.00 \emptyset + 0.15/-0$ 

2.54





## **Series**

### Specifications (measured @ ta= 25°C, nominal Input and full load after warm-up time unless otherwise noted)

PACKAGING INFORMATION		
Packaging Dimension (LxWxH)	Tube	520.0 x 16.5 x 9.3mm
Packaging Quantity		25pcs
Storage Temperature Range		-55°C to +125°C
Storage Humidity		5% to 95% RH

www.recom-power.com REV.: 1/2016 ECO-5